


ASSIST ADDITION and SUBTRACTION (to 20)

Year 1



Overview



In our unit on addition and subtraction we learn:

-Add by Counting On

-Find and Make Number Bonds

-Add by Making 10

-Subtraction (Not Crossing 10) -Related Facts

-Subtraction Crossing 10 -Compare Number Sentences

Addition and Subtraction is useful learning because it is used in many areas of everyday life - e.g. shopping, cooking, or playing games. It also forms the basis for lots of other maths ideas.

Counting On/ Counting Back

Number lines can be used to help us count on/ count back when adding or subtracting.

Counting On



By counting on, I can see that 7 + 4 = 11

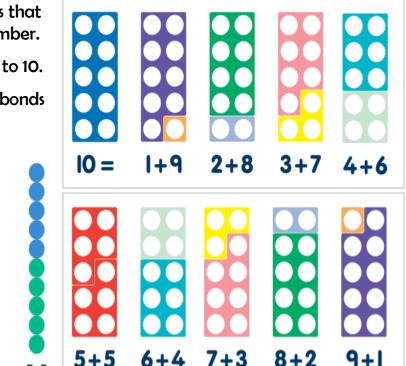
By counting back, I see that 15 - 3 = 12



Number Bonds

Number bonds are pairs of numbers that can be added to make another number.

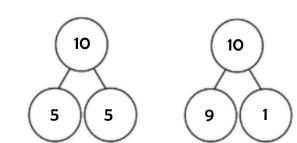
- -We should learn number bonds up to 10.
- -The images here show the number bonds to make 10.



Part-Whole Models/ Bar Models

Part-Whole Models and Bar Models are two further ways to show number bonds.

Part-Whole Models



Bar Models

10 5 5

10 9 1

Key Vocabulary

Difference Number Count Add Subtract Take Away Plus **Number Line Number Bond**

0+10

1+9