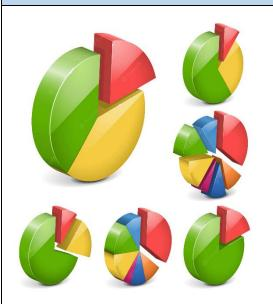


Year 1

KNOWLEDGE ORGANISER



Overview



In our unit on fractions we learn to:

-Find a Half

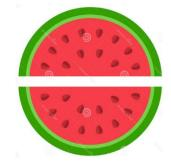
-Find a Quarter


This learning is important because...


it helps us to understand the parts that can make up a whole amount. This is needed in lots of areas of life (e.g. sharing, cooking, making). Fractions are the building blocks of other learning in maths.

Find a Half

Objects can be split in half. This means that they are split into two equal parts.



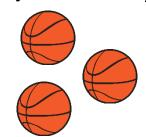




Groups of objects can also be split in half. They are shared into two equal groups.








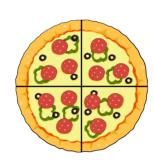


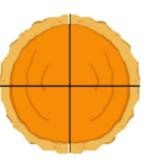


Find a Quarter

Objects can be split into quarters. This means that they are split into four equal parts.








Groups of objects can also be split into quarters. They are shared into four equal groups.



















Capacity and Fractions

We can find the fraction of the capacity of an object.











quarter full

half full

three-quarters full

full

E.g. If the capacity is 8ml, half full = 4ml, quarter full = 2ml, three-quarters full = 6ml.

Key Vocabulary

Fraction Part Whole Share Amount Half Quarter Capacity Equal