Sacred Heart Catholic Primary School & Nursery





Power Maths calculation policy, Reception

The following pages show the *Power Maths* progression in calculation (addition, subtraction, multiplication and division). The consistent use of the CPA (concrete, pictorial, abstract) approach across *Power Maths* helps children develop mastery across all the operations in an efficient and reliable way. In Reception, children focus on concrete and pictorial representations. At this stage, children focus on representing objects in different ways e.g. understanding that 5 cars can also be represented as 5 counters, 5 cubes, 5 pictures of cars, etc.

In Reception, children are encouraged to record their findings in their own way. This may include writing number sentences e.g. 3 + 4 = 7, however this is not a requirement until Year 1.





Power Maths calculation policy Reception

Children develop the core ideas that underpin all calculation. They begin by connecting calculation with counting on and counting back, but they should learn that understanding wholes and parts will enable them to calculate efficiently and accurately, and with greater flexibility. Children record their calculations in their own ways, there is no expectation of number sentences at this stage, however children may choose this way to record their thinking.

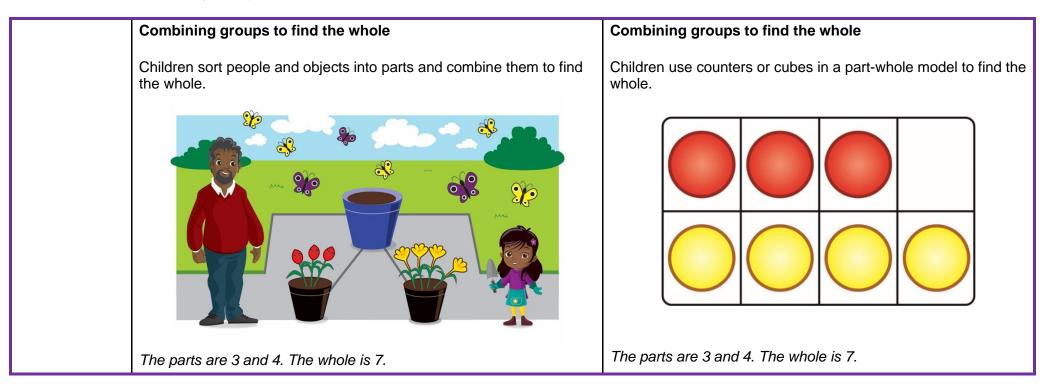
Key language: count, forwards, backwards, whole, part, recombine, break apart, ones, ten, tens, number bond, add, adding together, addition, plus, total, altogether, first, then, now, subtract, subtraction, find the difference, take away, minus, left, less, more, fewer, group, share, equal, equals, is equal to, groups, equal groups, divide, share, shared equally

Addition:	Subtraction:	Multiplication and Division:
Children start to explore addition by sorting groups. They then use sorting to develop their understanding of parts and wholes.	Children start to explore subtraction by sorting groups. They use sorting to develop their understanding of parts and wholes.	Children first start to look at the idea of equal groups through their exploration of doubles. They use five frames and objects to check that groups are equal.
Children combine groups to find the whole, using a part-whole model to support their thinking. They also use the part-whole model to find number bonds within and to 10.	When comparing groups, children use the language more than and fewer than. This will lead to finding the difference when they move into KS1.	Children then explore halving numbers by making two equal groups. They highlight patterns between doubling and halving seeing that double 2 is 4 and half of 4 is 2.
Using a five frame and ten frame, children add by counting on. They start by finding one more before adding larger numbers using counters or cubes on the frames.	Children then connect subtraction with the idea of counting back and finding one less using a five frame to support their thinking.	As well as halving, children also explore sharing into more than two equal groups. They share objects one by one, ensuring that each group has
Children use a number track to add by counting on. Linking this learning to playing board games is an effective way to support children's addition.	They explore subtraction by breaking apart a whole to find a missing part. This links to their developing recall of number bonds.	an equal share.
	Children count back within 20 using number tracks and ten frames to see the effect of taking away.	

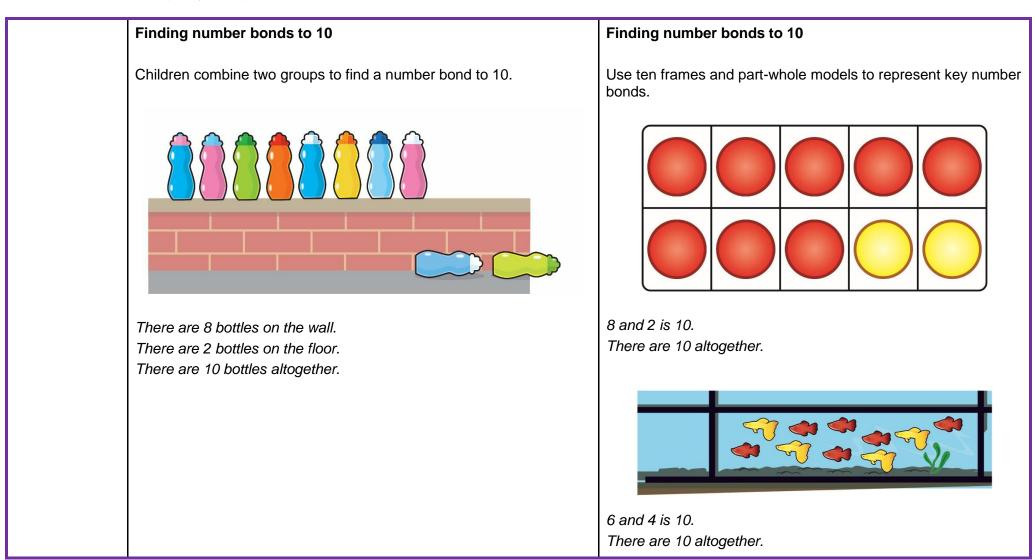


	Reception			
	Real-life representation	Other representations		
Addition	Counting and adding more (within 5)	Counting and adding more (within 5)		
	Children add one more person or object to a group to find one more.	Children represent first, then, now stories on a five frame. They make the first number and then add one more.		
		First		
	One more than 3 is 4.			
		Now First, there are 3 bikes. Then, 1 more bike came. Now, there are 4 bikes.		

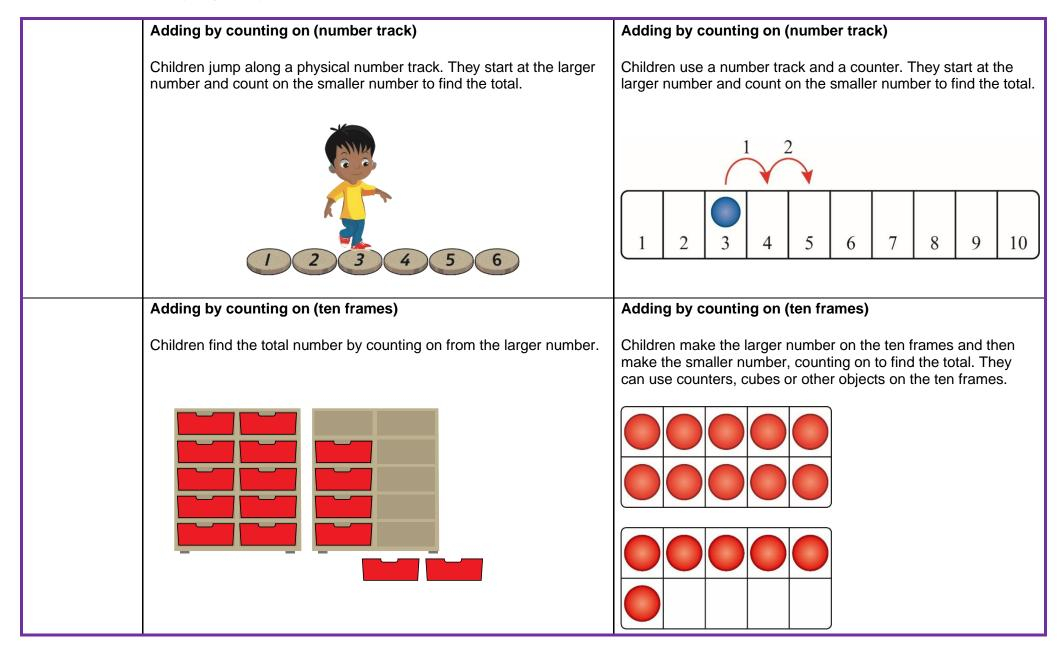






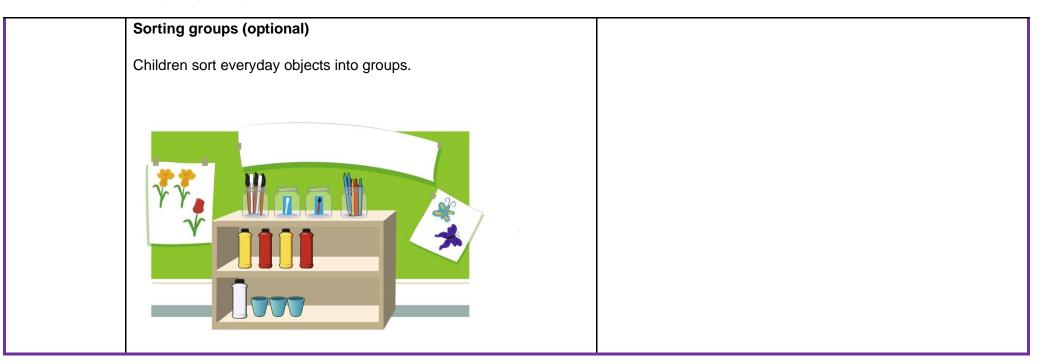




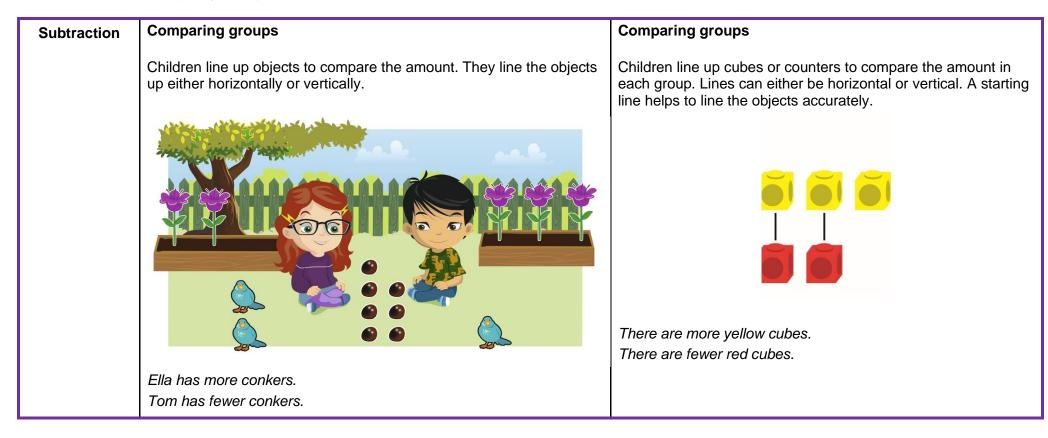


Power Maths © Pearson 2021 Copying permitted for purchasing institution only. This material is not copyright free. Pearson is not responsible for the quality, accuracy or fitness for purpose of the materials contained in the Word files once edited.

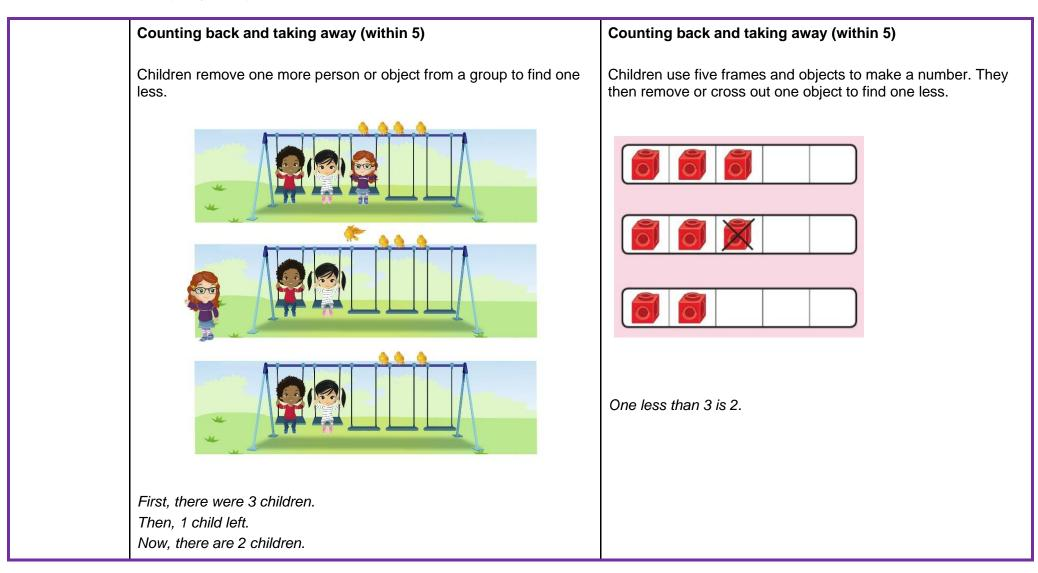




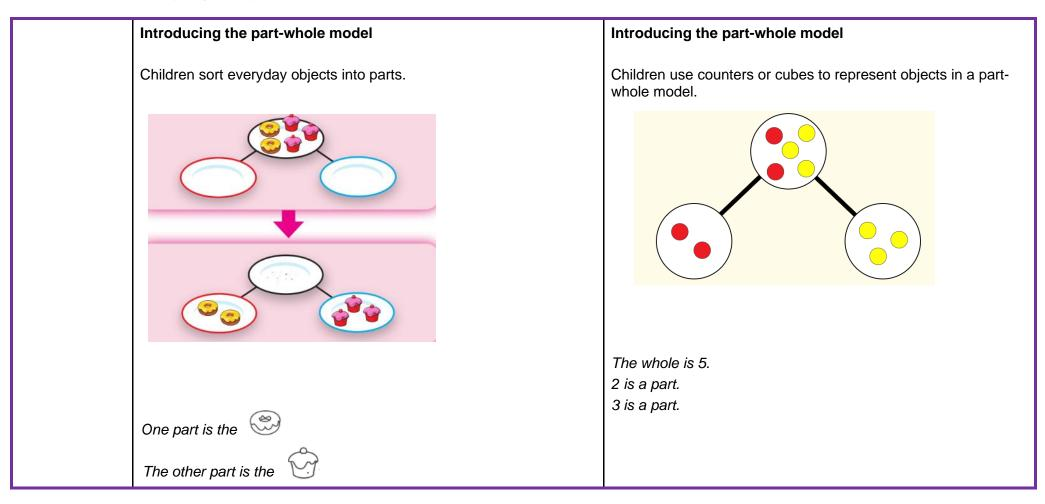




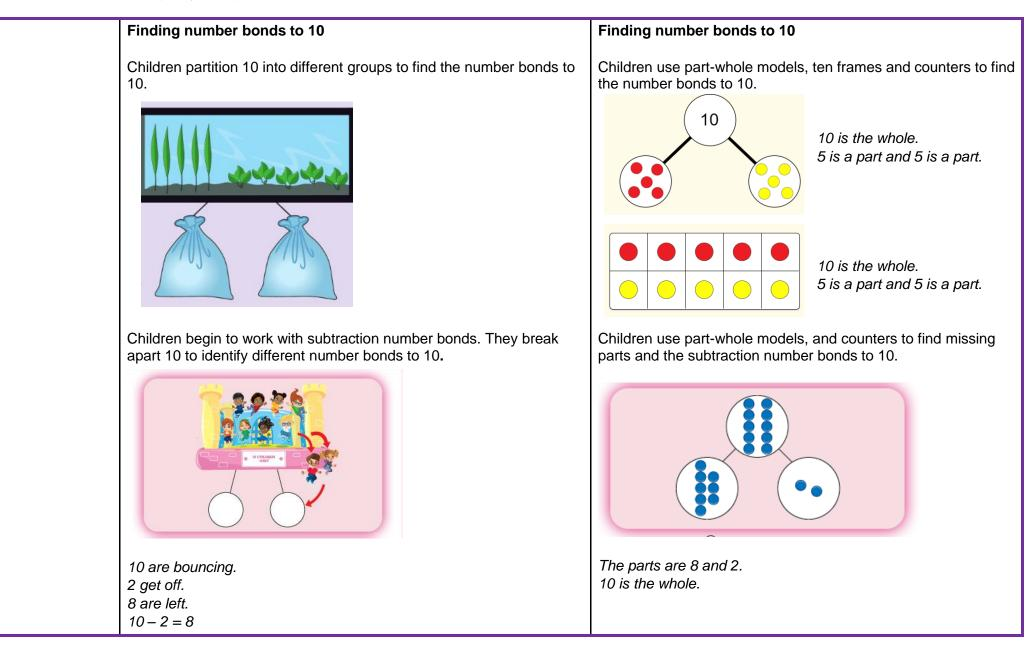








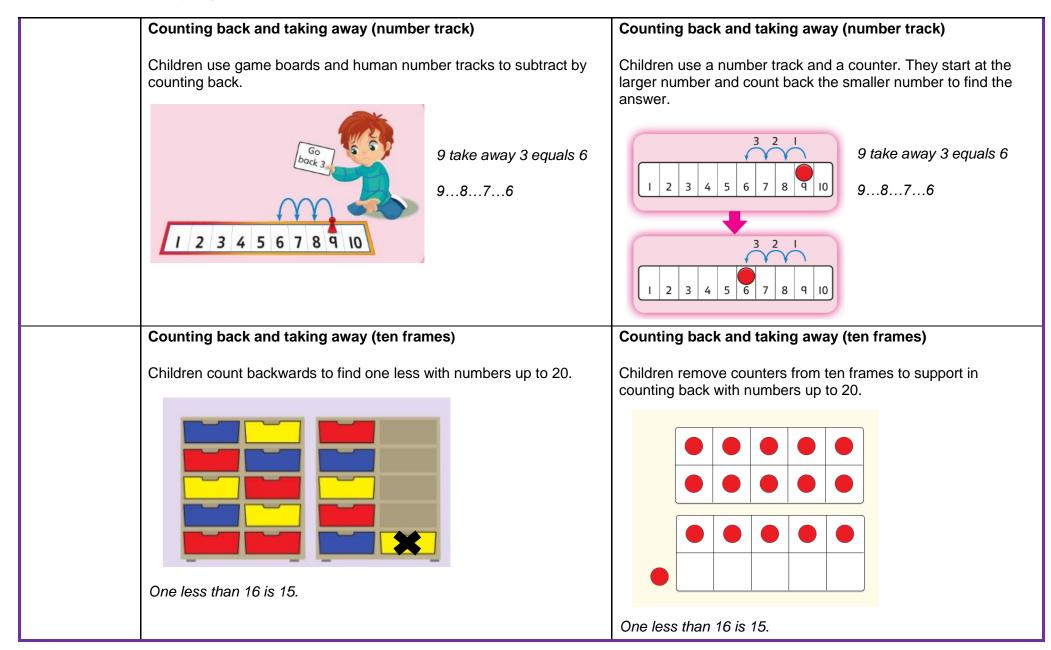




Power Maths © Pearson 2021

Copying permitted for purchasing institution only. This material is not copyright free. Pearson is not responsible for the quality, accuracy or fitness for purpose of the materials contained in the Word files once edited.





Power Maths © Pearson 2021

Copying permitted for purchasing institution only. This material is not copyright free. Pearson is not responsible for the quality, accuracy or fitness for purpose of the materials contained in the Word files once edited.



Sorting groups (optional)	
Children sort everyday objects into groups.	
Making doubles	Making doubles
Children explore doubles in their environment including in games such as on dominoes or dice. They focus on the understanding of doubles being 2 equal groups.	Children use five frames to find doubles by lining up counters or cubes.
Double 4 is 8. Double 2 is 4. Double 3 is 6	Double 4 is 8.
	Children sort everyday objects into groups. Image: Children sort everyday objects into groups. Making doubles Children explore doubles in their environment including in games such as on dominoes or dice. They focus on the understanding of doubles being 2 equal groups. Image: Children explore doubles in their environment including in games such as on dominoes or dice. They focus on the understanding of doubles being 2 equal groups. Image: Children explore doubles in their environment including in games such as on dominoes or dice. They focus on the understanding of doubles being 2 equal groups. Image: Children explore doubles in their environment including in games such as on dominoes or dice. They focus on the understanding of doubles being 2 equal groups. Image: Children explore doubles in their environment including in games such as on dominoes or dice. They focus on the understanding of doubles being 2 equal groups. Image: Children explore doubles in their environment including in games such as on dominoes or dice. They focus on the understanding of doubles being 2 equal groups. Image: Children explore doubles in their environment including in games such as on dominoes or dice. They focus on the understanding of doubles being 2 equal groups. Image: Children explore doubles in their environment including in games doubles being 2 equal groups. Image: Children explore doubles in their environment including in games doubles being 2 equal groups. Image: Children explore doubles doubles doubles being 2 equal groups. Image: Children explore doubles do

Power Maths © Pearson 2021

Copying permitted for purchasing institution only. This material is not copyright free. Pearson is not responsible for the quality, accuracy or fitness for purpose of the materials contained in the Word files once edited.



Division	Halving and sharing	Halving and sharing
	Children explore halving and sharing through practical sharing using real life scenarios including sharing fruit or classroom equipment.	Children use five frames to share amounts fairly and to check that the groups are equal. They share the counters/cubes one by one.
	Half of 8 is 4.	
		Half of 6 is 3.